

Octane . Octane . Sesme . Sesme .













Where do you want to go? With Jayco, you're headed straight for family fun—regardless of the destination. From wooded campgrounds to sandy beaches, swimming hole docks to scenic byways, maximize the moment with unmatched quality and added comfort. So what are you waiting for? Make new memories—and share them with the world.

GENERATIONS OF FAMILY FUN



Jayco has been awarded the prestigious RVDA DSI Quality Circle Award for nine years running, winning more than 75 awards across all of its product lines. The award, based on a survey of hundreds of RV dealers in the U.S. and Canada, takes into account product quality, value, service/support and more.

TOY HAULERS







Aluminum-Sided (Standard)

Fiberglass-Sided (Option)

Octane Super Lite: Page 4

Octane: Page 6



Seismic Wave: Page 10 -



Seismic: Page 12 -

























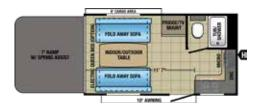









OCTANE SUPER LITE FLOORPLANS



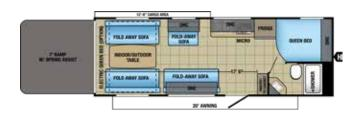
OCTANE SUPER LITE | 161

Ext. Lgth: 20' 8" Ext. Ht: 135"
Unloaded Wt (lbs.): 4,390 Sleeps: 4



OCTANE SUPER LITE | 222

Ext. Lgth: **26' 5"** Ext. Ht: **134"** Unloaded Wt (lbs.): **5,350** Sleeps: **6**



OCTANE SUPER LITE | 260 OPTIONS: A, B

Ext. Lgth: **30' 5"** Ext. Ht: **142"** Unloaded Wt (lbs.): **6,130** Sleeps: **5-8**



OCTANE SUPER LITE | 272 OPTIONS: A, B

Ext. Lgth: **33' 11"** Ext. Ht: **144"** Unloaded Wt (lbs.): **7,050** Sleeps: **8-9**



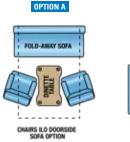
OCTANE SUPER LITE | 273

Ext. Lgth: **30' 11"** Ext. Ht: **142"** Unloaded Wt (lbs.): **6,450** Sleeps: **6**



OCTANE SUPER LITE | 312

Ext. Lgth: **37' 9"** Ext. Ht: **142"** Unloaded Wt (lbs.): **7,945** Sleeps: **6-8**





FOLD-AWAY DINETTE ILO DOORSIDE SOFA OPTION

OCTANE SUPER LITE SPECS

MODELS		DIMENS	SIONS			WEIGI	TANKS (GALS.)				
FLOORPLAN	EXTERIOR LENGTH	EXTERIOR WIDTH	EXTERIOR HEIGHT (WITH A/C)	INTERIOR HEIGHT	UNLOADED VEHICLE WEIGHT	DRY HITCH WEIGHT	GROSS VEHICLE WEIGHT RATING	CARGO CARRYING CAPACITY	FRESH WATER CAPACITY (INCLUDES WATER HEATER)	GREY WASTE WATER CAPACITY	BLACK WASTE WATER CAPACITY
161	20' 8"	102"	135"	89"	4,390	620	7,000	2,610	59.2	28	45.4
222	26' 5"	102"	134"	89"	5,350	775	8,000	2,650	59.2	45.4	45.4
260	30' 5"	102"	142"	89"	6,130	820	9,995	3,865	102	45.4	45.4
272	33' 11"	102"	144"	89"	7,050	1,035	9,995	2,945	102	45.4	45.4
273	30' 11"	102"	142"	89"	6,450	1,045	9,950	3,500	59.2	45.4	45.4
312	37' 9"	102"	142"	89"	7,945	1,135	11,000	3,025	96	45.4	45.4

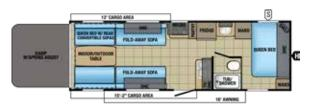
Unloaded Vehicle Weight (UVW): Sometimes referred to as "Dry Weight," UVW means the typical weight of this trailer as built at the factory. The UVW, as used in product literature and other promotional materials, does not include cargo, fresh water, propane, options or dealer-installed accessories.

Gross Vehicle Weight Rating (GWR): GWR means the maximum permissible weight of the trailer, including the UW plus passengers, personal items, all cargo, fluids, options, and dealer-installed accessories. The GWR is equal to or greater than the sum of the UW and the CCC.

Cargo Carrying Capacity (CCC): CCC means the maximum weight of all passengers, personal items, food, fresh water, propane, tools, other cargo and dealer-installed accessories that can be carried by the trailer. CCC is equal to or less than GWWR minus UWW. The addition of options will decrease the CCC.

Hitch Weight (HW): The hitch weight, as used in product literature and other promotional materials, does not include cargo, fresh water, propane gas, options or dealer-installed accessories. The addition of these types of items will either add to or subtract from the stated hitch weight.

OCTANE FLOORPLANS



OCTANE | T26Y OPTIONS: A, B

Ext. Lgth: **30' 10"** Ext. Ht: **146"** Unloaded Wt (lbs.): **6,885** Sleeps: **7-8**



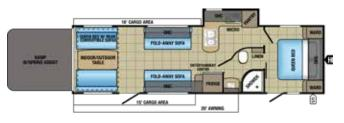
OCTANE | T32C

Ext. Lgth: **35' 2"** Ext. Ht: **149"** Unloaded Wt (lbs.): **8,785** Sleeps: **6**



OCTANE | T32H

Ext. Lgth: **37' 10"** Ext. Ht: **148"**Unloaded Wt (lbs.): **9,600** Sleeps: **TBD**



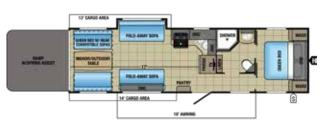
OCTANE | T30F OPTIONS: A, B

Ext. Lgth: **35' 4"** Ext. Ht: **150"** Unloaded Wt (lbs.): **8,185** Sleeps: **7-8**



OCTANE | T32E

Ext. Lgth: **35' 2"** Ext. Ht: **150"** Unloaded Wt (lbs.): **8.470** Sleeps: **6**



OCTANE | T32J

Ext. Lgth: **35' 2"** Ext. Ht: **148"**Unloaded Wt (lbs.): **7,905** Sleeps: **8-10**



OCTANE | T31B OPTIONS: A, B

Ext. Lgth: 33' 10" Ext. Ht: 148" Unloaded Wt (lbs.): 7,390 Sleeps: 7-8



OCTANE | T32G

Ext. Lgth: **TBD** Ext. Ht: **TBD**Unloaded Wt (lbs.): **TBD** Sleeps: **TBD**



CHAIRS INSTEAD OF DINETTE OPTION

OPTION B



DINETTE TABLE OPTION

OCTANE SPECS

MODELS		DIMENS	SIONS			WEIGI	TANKS (GALS.)				
FLOORPLAN	EXTERIOR LENGTH	EXTERIOR WIDTH	EXTERIOR HEIGHT (WITH A/C)	INTERIOR HEIGHT	UNLOADED VEHICLE WEIGHT	DRY HITCH WEIGHT	GROSS VEHICLE WEIGHT RATING	CARGO CARRYING CAPACITY	FRESH WATER CAPACITY (INCLUDES WATER HEATER)	GREY WASTE WATER CAPACITY	BLACK WASTE WATER CAPACITY
T26Y	30' 10"	102"	146"	94"	6,885	1,075	10,900	4,015	102	45.4	45.4
T30F	35' 4"	102"	150"	94"	8,185	1,165	12,250	4,065	102	45.4	45.4
T31B	33' 10"	102"	148"	94"	7,390	1,135	11,950	4,560	102	45.4	45.4
T32C	35' 2"	102"	149"	94"	8,785	1,495	12,250	3,465	102	45.4	45.4
T32E	35' 2"	102"	150"	94"	8,470	1,400	12,250	3,780	102	45.4	45.4
T32G	TBD	102"	TBD	94"	TBD	TBD	TBD	TBD	TBD	TBD	TBD
T32H	37' 10"	102"	148"	94"	9,600	1,275	13,000	3,400	136	45.4	45.4
T32J	35' 2"	102"	148"	94"	7,905	1,120	11,950	4,045	102	45.4	45.4

It is important for your safety and enjoyment that your tow vehicle be adequately sized and equipped to tow and handle the GVWR of the RV you select. Review weights and rating of your tow vehicle and consult a competent advisor for questions or advice. Whether you are new to RVing or a veteran, get a feel for the performance of your tow vehicle before heading out on the roadways. When you tow an RV, you must drive differently than when you drive a single vehicle. Practice hooking up, driving, backing up and braking in a safe environment or seek out professional instruction. Jayco affixes a weight label to each RV which lists weight information for that vehicle. See specifications charts.











400W GARAGE CONFIGURATIONS





















SEISMIC WAVE | 310W Ext. Lgth: 40' 8" Ext. Ht: 159"

Unloaded Wt (lbs.): 12,275 Sleeps: 6

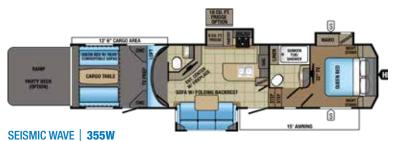
SEISMIC WAVE | 400W Ext. Lgth: 45' 2" Ext. Ht: 159" Unloaded Wt (lbs.): 14,560 Sleeps: 7



20" AWNING

SEISMIC WAVE | 416W

Ext. Lgth: **44' 11"** Ext. Ht: **160"** Unloaded Wt (lbs.): **13,730** Sleeps: **7**



Ext. Lgth: 41' 9" Ext. Ht: 159" Unloaded Wt (lbs.): 13,010 Sleeps: 7



SEISMIC WAVE | 412W

Ext. Lgth: **44' 6"** Ext. Ht: **159"** Unloaded Wt (lbs.): **13,810** Sleeps: **7**

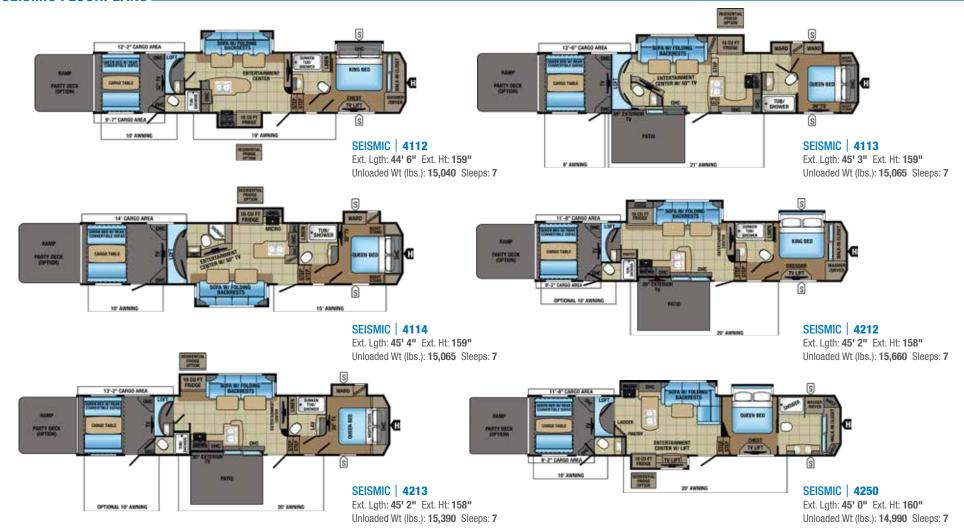


SEISMIC WAVE | 425W

Ext. Lgth: **42' 5"** Ext. Ht: **160"**Unloaded Wt (lbs.): **12,570** Sleeps: **7**

SEISMIC WAVE SPECS

MODELS		DIMEN	ISIONS				WEIGI	HT (LBS.)	TANKS (GALS.)				
FLOORPLAN	TOTAL EXTERIOR LENGTH	EXTERIOR TRAVEL LENGTH*	EXTERIOR WIDTH	EXTERIOR HEIGHT (WITH A/C)	EXTERIOR HEIGHT (WITH OPTIONAL BEDROOM A/C)	INTERIOR HEIGHT (MAIN)	UNLOADED VEHICLE WEIGHT	DRY HITCH WEIGHT	GROSS VEHICLE WEIGHT RATING	CARGO CARRYING CAPACITY	FRESH WATER CAPACITY (INCLUDES WATER HEATER)	GREY WASTE WATER CAPACITY	BLACK WASTE WATER CAPACITY
310W	40' 8"	38' 10"	102"	159"	159"	103"	12,275	2,825	17,500	5,225	146	87	50
355W	41' 9"	39' 11"	102"	159"	159"	103"	13,010	2,770	17,500	4,490	146	87	87
400W	45' 2"	43' 5"	102"	159"	159"	103"	14,560	3,275	19,000	4,440	146	87	87
412W	44' 6"	42' 8"	102"	159"	159"	103"	13,810	3,180	19,000	5,190	146	87	87
416W	44' 11"	43' 0"	102"	160"	160"	103"	13,730	3,275	19,000	5,270	146	87	87
425W	42' 5"	43' 5"	102"	160"	160"	103"	12,570	2,995	19,000	6,430	146	50	50



SEISMIC SPECS

MODELS		DIME	VSIONS			WEIGHT (LBS.)				TANKS (GALS.)			
FLOORPLAN	TOTAL EXTERIOR LENGTH	EXTERIOR TRAVEL LENGTH*	EXTERIOR WIDTH	EXTERIOR HEIGHT (WITH A/C)	EXTERIOR HEIGHT (WITH OPTIONAL BEDROOM A/C)	INTERIOR HEIGHT (MAIN)	UNLOADED VEHICLE WEIGHT	DRY HITCH WEIGHT	GROSS VEHICLE WEIGHT RATING	CARGO CARRYING CAPACITY	FRESH WATER CAPACITY (INCLUDES WATER HEATER)	GREY WASTE WATER CAPACITY	BLACK WASTE WATER CAPACITY
4112	44' 6"	42' 8"	102"	159"	159"	103"	15,040	3,600	20,000	4,960	146	87	87
4113	45' 3"	43' 5"	102"	159"	159"	103"	15,065	3,650	20,000	4,935	146	87	87
4114	45' 4"	43' 5"	102"	159"	159"	103"	15,065	3,650	20,000	4,935	146	87	87
4212	45' 2"	43' 4"	102"	158"	158"	103"	15,660	3,435	20,000	4,340	146	87	87
4213	45' 2"	43' 4"	102"	158"	158"	103"	15,390	3,515	20,000	4,610	146	87	87
4250	45' 0"	43' 2"	102"	160"	160"	103"	14,990	3,290	20,000	5,010	146	98	87

OCTANE SUPER LITE PACKAGE

102-inch wide-body construction

Aluminum rims

18-gallon-per-hour quick-recover gas/electric water heater

Convection microwave oven

AM/FM/CD/DVD/Bluetooth® with 2 interior speakers and 2 exterior marine-grade speakers

Stainless steel appliances

Dinette table

Digital TV antenna

Pleated night shades

Marine toilet

2-inch block-foam floor, vacuum-bonded and laminated

I-class cambered structural steel I-beam frame

Magnum Truss™ Roof System

Super Lube[™] axles

Self-adjusting brakes

Spare tire and carrier

RVQ grill hookup (n/a on 161)

Diamond-plate rock guard

Double battery compartment with locking door (n/a on 161)

Outside shower

Black tank flush

LED taillights

Bar-lock latches with keyed ramp door locks

D-rings anchored to steel chassis

Stabilizer jacks (4)

Exclusive designer exterior graphics package

Ducted 13,500- or 15,000-BTU A/C

Matching Aztec-Grey radius fiberglass front wrap and ramp door

Solar prep

Backup camera prep (2 locations)

6-cubic-foot, double-door refrigerator

Rear electric queen beds with rollover sofa, folding armrests, cup holders and LED lights

Whole-house LED lighting (interior and exterior)

OCTANE PACKAGE

2-inch block-foam, vacuum-bonded and laminated sidewalls

102-gallon fresh water capacity

102-inch wide-body construction

Aluminum rims

18-gallon-per-hour quick-recover gas/electric water heater

Oven with 3-burner cooktop

Microwave oven

AM/FM/CD/DVD/Bluetooth with 4 interior speakers and 2 exterior marine-grade speakers

Stainless steel appliances

Dinette table

Digital TV antenna

Pleated night shades

Marine toilet

2-inch block-foam floor, vacuum-bonded and laminated

I-class cambered structural steel I-beam frame with integrated A-frame

Magnum Truss Roof System

Super Lube axles

Self-adjusting brakes

Spare tire and carrier

RVQ grill hookup

Diamond-plate rock guard

Double battery compartment with locking door

Outside shower

Black tank flush

LED taillights

Bar-lock latches with keyed ramp door locks

D-rings anchored to steel chassis

Stabilizer jacks (4)

Exclusive designer exterior graphics package

Ducted 13,500- or 15,000-BTU A/C

Matching Aztec-Grey radius fiberglass front wrap and ramp door

Solar prep

Backup camera prep (2 locations)

8-cubic-foot, double-door refrigerator

Rear electric queen beds with rollover sofa, folding armrests, cup holders and LED lights

Jayco-exclusive residential Simmons® mattress

Upgraded MOR/ryde® CRE3000™ suspension system

Triple-tread entrance steps

Cable and satellite TV hookups inside and outside

Dual 30-pound propane bottles

Retractable screen wall

Electric patio awning with LED lights

3,500-pound electric tongue jack

40-gallon fuel station

Whole-house LED lighting (interior and exterior)

SEISMIC WAVE PACKAGE

Heavy-duty 7.000-pound axles with Super Lube hubs (8.000-pound axles and G-rated tires on the 310W and 355W)

Correct Track alignment system

16-inch aluminum rims

20-gallon-per-hour water heater

15.000-BTU Whisper Quiet living room A/C

50-amp service

Stainless steel residential appliances

Hidden hinges

Solid-surface countertops

Full-height polished-glass backsplash

Frameless solar reflective windows

Enclosed and heated underbelly

Tech-Foil insulation in roof, slideout rooms, floor, bedroom and bath deck

Insulated exterior slam baggage doors

2-inch block-foam insulated garage floor

Garage D-rings mounted to steel frame

One-piece fiberglass sunken tub/shower

Electric side awning with LED lights

27-gallon and 40-gallon fuel tanks with timer

Universal docking station

39-inch LED TV (310W)

50-inch LED TV

AM/FM stereo with DVD/CD/MP3/USB/Bluetooth and HDMI® connection, subwoofer, soundbar and 2 additional ceiling speakers

AM/FM stereo with DVD/CD/MP3/USB/Bluetooth with 2 garage speakers and

2 marine-grade exterior speakers

Pull-down rear screen

Upgraded MOR/ryde CRE3000 suspension system

Jayco-exclusive residential Simmons mattress

Dual propane quick-connects

Black tank flush (2 on all half-bath and full-bath models)

Battery disconnect

Washer/drver prep

Whole-house LED lighting (interior and exterior)

High-end residential sofa with heat, massage, LED lights, folding back(s), cup holders and USB/110V outlets

Electric fireplace

16-inch spare tire

Pleated night shades

Rear electric queen beds with rollover sofa, folding armrests, cup holders and LED lights

Automotive painted front cap

SEISMIC PACKAGE

Heavy-duty 7.000-pound axles with Super Lube hubs

Correct Track alignment system

16-inch aluminum rims

20-gallon-per-hour water heater

15.000-BTU A/Cs featuring Whisper Quiet duct system in living room and bedroom

50-amp service

Stainless steel residential appliances and hardware

Hidden hinges

True residential Corian® countertops

Full-height polished-glass backsplash

Frameless solar reflective windows

Enclosed and heated underbelly

Tech-Foil insulation in roof, slideout rooms, floor, bedroom and bath deck

Insulated exterior slam baggage doors

2-inch block-foam insulated garage floor

Garage D-rings mounted to steel frame

One-piece fiberglass sunken tub/shower (n/a on 4250)

2 electric side awnings with LED lights

27-gallon and 40-gallon fuel tanks with timer

Universal docking station

32-inch LED TV in garage

39-inch LED bedroom TV with push-button pop-up lift system (most models)

50-inch LED TV in living area

AM/FM stereo with DVD/CD/MP3/USB/Bluetooth and HDMI connection

AM/FM stereo with DVD/CD/MP3/USB/Bluetooth with 2 garage speakers and 2 marine-grade exterior speakers

Whole-house speaker system: powered subwoofer; soundbar; 2 speakers in slideout room cabinet, bedroom, main bath and garage; and 2 marine-grade exterior speakers

Pull-down rear screen

MOR/ryde CRE3000 suspension system

Javco-exclusive residential Simmons mattress

Dual propane quick-connects

Black tank flush (2 on all half-bath and full-bath models)

Battery disconnect

Washer/dryer prep (n/a on 4213)

Rear electric gueen beds with rollover sofa, folding armrests, cup holders and LED lights

Whole-house LED lighting (interior and exterior)

High-end residential sofa with heat massage, LED lights, folding backs, cup holders and USB/110V outlets

Linc® wireless remote control system

Electric fireplace

16-inch spare tire

Two-tone painted front cap with blue LED light bar and Jayco logo

MCD® roller day/night shades







SEISMIC COMPETITIVE ADVANTAGES

Jayco's industry-leading 2-year limited customer warranty vs. 12-month warranties (industry standard)

Undercarriage LED light package with smartphone app control

Optional quick-set ramp patio system with patio steps

Patent-pending, optional Tailgater Outside Camp Kitchen

Magnum Truss™ Roof System: The strongest rated roof in the industry

Standard Astro-Foil™ insulation on bath deck in pass-through storage, slide room floors and roof, main floor, ceiling, and bedroom areas

First to offer full 2-inch block-foam fully insulated and vacuum-bonded garage floor

Only manufacturer to list our temperature ratings with full water in our tanks for extended living (domestic freeze chamber tested)

True gelcoat slick fiberglass sidewalls (not high gloss); white fiberglass standard, optional grey at no charge

Tread Lite® aluminum quad entry steps

MOR/ryde® rubberized suspension with full 3-inch suspension travel with Correct Track alignment system and nitrogen-filled tires

Standard MOR/ryde rubberized king pin for extra shock resistance

Whole-house entertainment with a total of 12 speakers throughout

Oversized automotive-style frameless windows with 80 percent tinted safety glass

Dual black tank flush includes half bath or second full bath

Industry-first 39-inch pop-up TV in the bedroom with oversized panoramic window

Linc® hand-held remote to control slide rooms, awnings, 6-point landing gear and living room lights up to 50 feet away from unit One-piece fiberglass sunken tub/shower with matching custom shower curtain

Available dishwasher (some models)

True Corian® Signature Series countertops in kitchen/main bathrooms

23-cubic-foot residential refrigerator with ice/water and 1,800-watt inverter

MCD® roller day/night shades instead of pleated night shades with strings

Residential polished-glass backsplash running full length and height in kitchen

2 standard 15,000-BTU Whisper Quiet A/Cs (bedroom/living room); optional third 15,000-BTU A/C in garage (non-ducted)

Room for up to 6 house batteries with disconnect

Introducing Ground Effects Lighting System with ITC's NEW VersiColor™ Lighting



Mobile app control



Operates with your music



20 exciting preset options, or create and save your favorites



Unlimited color options



1%-100% dimming range



On/off timer

Visit your local Jayco toy hauler dealer for a demo

OCTANE INTERIOR DÉCOR

GODIVA



MOJAVE



SEISMIC INTERIOR DÉCOR

GODIVA



MOJAVE



SEISMIC EXTERIOR GRAPHICS SELECTIONS



JAYCO'S ROOF **VS** OTHER ROOFS





Scan the QR code to see the Magnum Truss Roof System video





Standard graphics with white sidewalls



Standard graphics with optional Aztec-Grey sidewalls



Optional Premium Paint Package













Extend your camping season with the Jayco Climate Shield™.

It protects against extreme heat and extreme freezing—even in temperatures as high as 100 degrees or as low as zero degrees (Fahrenheit).* Scan the QR code to see Climate Shield video.







BATHROOM



































*Unit was tested in zero degrees F and 100 degrees F weather over an extended period of time in a controlled environment, and all functions of the coach were fully operational, including full fresh water tanks. Testing was done in a completely controlled environment; therefore, temperatures during testing may not represent actual temperatures in nature, and cannot account for elements such as wind or moisture. In actual use, unit may not perform as well. Supplier of cooling components does not guarantee anything better than 20 degrees difference from ambient temperature. In addition, outside components are subject to freezing and require steps to properly insulate. Jayco's warranty does not cover damage caused by freezing. To learn more about Climate Shield and testing done by Jayco, visit www.jayco.com.



MAKING MEMORIES THAT LAST GENERATIONS—LET'S JAYCO

Whether you're out for excitement, relaxation or just time together, we take steps others don't to help you stay focused on the fun. No cutting corners here. Let us go the extra mile so you don't have to.

THE JAYCO DIFFERENCE

- 1. Vacuum-bonded walls and fiberglass exteriors for better protection from the elements (n/a on Octane Super Lite)
- 2. Magnum Truss™ Roof System withstands 4,500 pounds—50 percent more than other roofs
- **Welded aluminum frame** for a durable, lightweight structure (n/a on Octane Super Lite)
- 4. 2-inch, vacuum-bonded and insulated garage floors aren't found on most competing toy haulers, and deliver added durability for your heavy toys
- 5. D-rings rated for 2,500 pounds are mounted through the vacuum-bonded floor and bolted to a steel plate attached to the frame; some manufacturers don't add this extra reinforcement

SEISMIC EXCLUSIVE

- 6. Double layer of fiberglass insulation behind the front cap, plus Flexfoil® and fiberglass insulation in the floors to provide extra warmth where it's needed most—in the bedroom, bathroom and living rooms
- 7. Aerodynamic front cap withstands the rigors of the road with infused paint and gel coating, plus 1/4-inch plywood bracing for additional support—not typically found on competing fifth wheels



Generations of family fun.

Meet your Jayco Dealer

We work hard—so you can play hard. From finding the perfect Jayco for your family to providing flexible financing options and full-service support, we're here to help.


Follow Javco













At Jayco, we build our RVs to handle every adventure, then back them with our industry-leading 2-year limited warranty. We, with support from our select partners, have you covered for 2 camping seasons. That's 730 days. You won't find a better warranty in the business, because the only strings we attach are those that deliver the ultimate in reliability. That's the Jayco difference. So go explore. We have the warranty that will follow you anywhere. For a copy of our 2-year limited warranty with complete terms and conditions, please contact your local Jayco dealer.



A year's access to Coach-Net[™]—the country's largest RV emergency road service.







Jayco's long-term commitment to generations of family fun

After five years of increased efforts to eliminate waste, conserve energy and increase recycling, we've come a long way in building RVs that are not only better for your family—but also better for the planet.

Learn more at Jayco.com/EcoAdvantage